
Ready-to-install solutions – Manifold duct plates





- Ideal for a large number of pneumatic connections in an extremely compact space
- No tubing
- Compact
- · Easy to service
- Immune to malfunction

#### **General information**

Manifold duct plates are used primarily in applications that demand a large number of pneumatic connections in a very small space.

Festo manifold duct plates made from polyurethane structural foam make conventional individual tubing completely superfluous. Instead, they route the air to the individual components using defined ducts.

The omission of the tubing means that components can be positioned in the smallest of spaces. This means that screws, mountings attachments, etc.

remain easily accessible and ensures ease of servicing and maintenance.

The shape of the plate is freely selectable

 depending on the space available. The interfaces can also be freely positioned.
 Aligned and glued in sandwich design, the entire block is extremely sturdy and absolutely leak-proof thanks to multilayer technology. It is the ideal solution for a high level of protection and is not subject to malfunction.

#### Technical data

- Freely selectable manifold duct plate shape
- Combination of over 30000 catalogue components, e.g. valves, regulators, filters, sensors, etc.
- High density of components
- No tubing
- Variable positioning of mechanical, pneumatic and electrical interfaces
- Integration of customised components
- Compact
- Sturdy and immune to malfunction
- Sealed and protected unit
- Easy to service
- Available with protective cover
- Fully tested
- · Ready-to-install
- Complete documentation
- Implementation of safety functions

#### Ready-to-install - the benefits to you

## Ordering

Just one order number for the entire solution.

#### Engineering

Complete engineering solution according to your application-specific requirements by Festo specialists.

## Production and assembly

The entire production and assembly process is taken care of for you.

#### Checking and testing

The solution is fully tested.

#### Documentation

You receive detailed system documentation, which you can quickly and easily integrate into your overall documentation.

## Interested in manifold duct plates?

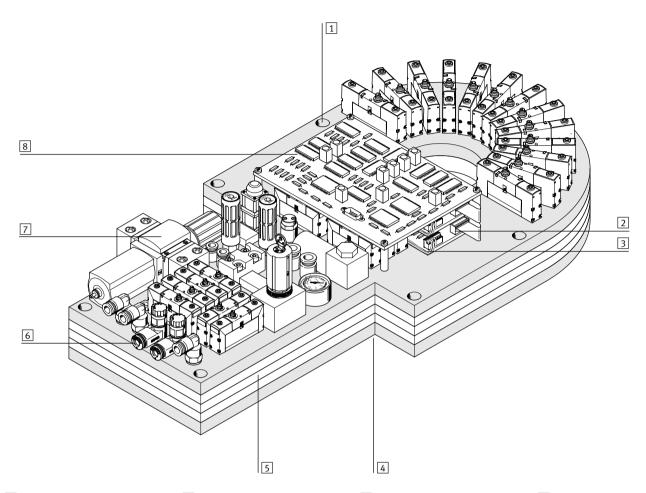
Ask your Festo sales engineer, who will be happy to help.
Or visit your website at

→ www.festo.com,

where you will find further information on ready-to-install solutions.

## Integrated solutions Ready-to-install solutions – Manifold duct plates





- Mounting options
  - For mounting in the system
- 2 Electrical installation
  - Cabling
  - PCBs
- 3 Sensors
  - Pressure
  - Flow rate
  - Position

- 4 Customised shape
  - For precise integration in the system
- 5 Manifold duct plates
  - Made from polyurethane structural foam
  - Variable number depending on the number of air ducts
- 6 Outputs
  - Freely selectable positioning
  - Pneumatic, electrical
  - Multi-pin interfaces
- 7 Pneumatics
  - Compressed air preparation
  - Valves
  - Valve terminals
  - Pressure regulators
  - Pressure gauges
  - Third-party components

- 8 Electronics
  - Customised
  - Integrated or developed by Festo

Ready-to-install solutions – Cartridge solutions





- Integration of various pneumatic functions in one component
- No need for single housings
- Ideal for applications that require a highly compact design

#### **General information**

Cartridge solutions integrate one or more pneumatic functions in a closed unit. There is no need for individual housings, as the "insides" of the parts are housed in the component itself.

Festo cartridge solutions are used wherever an extremely compact design and component protection are required – with just a small number of pneumatic functions.

Functionality provided by standard technology, such as directional control valves or flow control valves, is fully integrated into the housing, thus reducing the required installation space.

The housing has a customised design based on specific application requirements, which means that the cartridge solution can be attached or installed just about anywhere on the machine.

#### Techncal data

- Space-saving thanks to extremely compact design
- Pneumatic functions integrated in a single compact housing, e.g.:
  - Directional control valves
  - Flow control valves
  - Non-return valves
  - Vacuum generators
  - Pressure regulators
  - Pneumatic logic functions

- Housing available in different materials
- No tubing required
- · Minimal cabling required
- Significant design freedom
- Variable integration options on and within the machine
- Sturdy design thanks to protected installed parts and smooth surfaces
- Fully tested

- Ready-to-install
- Complete documentation

#### Ready-to-install - the benefits to you

#### Engineering

Complete engineering solution according to your application-specific requirements by Festo specialists.

## **Production & assembly**

The entire production and assembly process is taken care of for you.

#### Checking & testing

The solution is fully tested.

#### Documentation

You receive detailed system documentation, which you can quickly and easily integrate into your overall documentation.

## Interested in cartridge solutions?

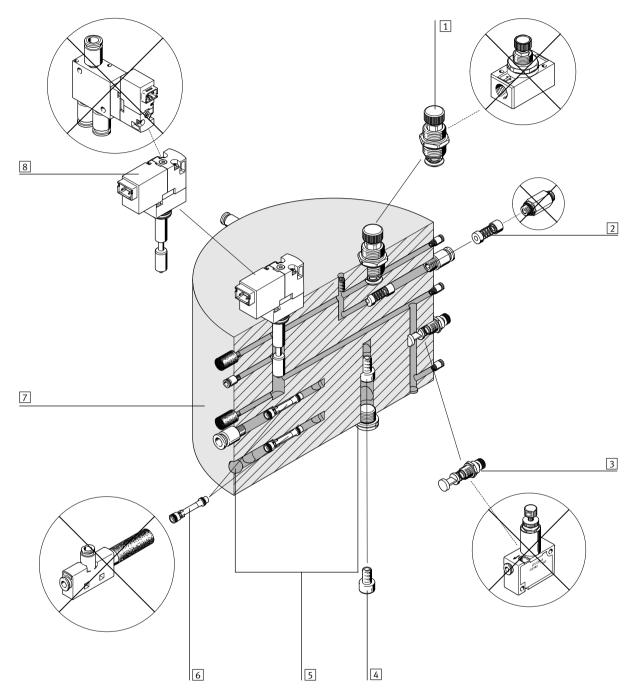
Ask your Festo sales engineer, who will be happy to help.
Or visit your website at

→ www.festo.com,

where you will find further information on ready-to-install solutions.

# Integrated solutions Ready-to-install solutions – Cartridge solutions






- 1 Flow control valve
  - Integrated
- 2 Non-return valve
  - Integrated
- 3 Pressure regulator
  - Integrated
- 4 Fixed restrictor
  - Screw-in
- 5 Sealing of holes
- 6 Vacuum generator
  - Integrated
  - Various sizes
- 7 Housing
  - Aluminium
  - Brass
  - Steel
  - POM
  - PEEK - PA
  - etc.

- 8 Valve
  - Integrated

Ready-to-install solutions – Sheet-metal constructions and special housings





- Reduced weight thanks to optimal use of materials with sheet-metal constructions
- Protection against environmental influences and unauthorised access
- Ideally combined as a control cabinet directly in the system

#### General information

A sheet-metal construction acts as a support for pneumatic and electrical components. The well thought-out design makes it possible to get the most out of the material used. Upright steel parts perform the function of

mounting brackets in this case. This means fewer components and reduced weight, making the entire system into a compact unit.

Special housings protect electrical and pneumatic components against

environmental influences and unauthorised access. They also lend applications a more attractive appearance. They are developed for specific applications in a space-saving design.

When combined, sheet-metal con-

structions and special housings produce a small control cabinet, which can be fitted directly in or on the application. The short tubing and cable lengths achieved result in significantly reduced switching times.

#### Technical data

- Sheet-metal constructions
  - Customised shape and size
  - Reduced weight and number of assembly parts
- · Special housing
  - Customised shape (flat, curved, rectangular, etc.)
  - Customised dimensions
  - Different materials (metal, aluminium, plastic, etc.)
- Compact, space-saving format
- Protection against environmental influences and unauthorised
- In combination
  - Alternative to conventional control cabinets
  - Variable integration options on and within the machine
  - Short tubing and cable lengths
  - Attractive design

#### Ready-to-install - the benefits to you

## Engineering

Complete engineering solution according to your application-specific requirements by Festo specialists.

## Production and assembly

The entire production and assembly process is taken care of for you.

#### Checking and testing

The solution is fully tested.

#### Documentation

You receive detailed system documentation, which you can quickly and easily integrate into your overall documentation.

## Interested in sheet-metal constructions and special housings?

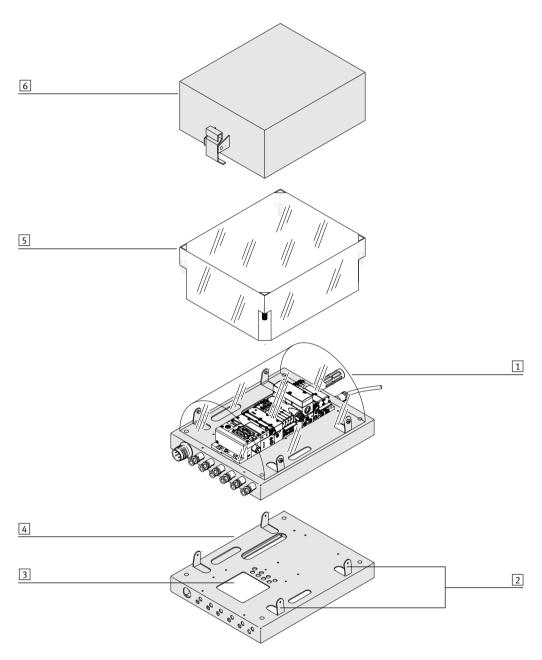
Ask your Festo sales engineer, who will be happy to help.
Or visit your website at

→ www.festo.com,

where you will find further information on ready-to-install solutions.

**FESTO** 

Integrated solutions
Ready-to-install solutions – Sheet-metal constructions and special housings



- 1 One basic solution
  - Small control cabinet
- 2 Upright sheet-metal parts
  - As mounting brackets
- 3 Cut-outs
  - For tubing
  - For connections
  - etc.

- 4 Sheet-metal construction
  - Customised dimensions
  - Customised shapes
- 5 Material
  - Metal
  - Plastic
  - etc.

- 6 Special housing
  - Customised dimensions
  - Customised shapes (flat, curved etc.)

Ready-to-install solutions – Function blocks





- Compressed air supply for pneumatic components via drilled ducts
- Ideal for small number of pneumatic components and variable connection options
- Compact and easy to service

#### **General information**

For applications that require the installation of only a small number of pneumatic components in a compact space, Festo function blocks with

drilled ducts represent a practical alternative to manifold duct plates. The position of the connections must be variable and not subject to any

special requirements. In the function block, the air supply connections are established using intersecting ducts – individual subbases are no longer required. The components are mounted directly on the function block, which means that no tubing is required.

### Technical data

- No tubing required thanks to drilled ducts
- Housing available in different materials:
  - Aluminium
  - Brass
  - Steel
  - POMPEEK
  - PA
  - etc.

- Customised design of the pneumatic interfaces for the system
- Ideal for a small number of components and variable connection options
- Extremely economical, even for small quantities

#### Ready-to-install - the benefits to you

#### Engineering

Complete engineering solution according to your application-specific requirements by Festo specialists.

#### Production and assembly

The entire production and assembly process is taken care of for you.

#### Checking and testing

The solution is fully tested.

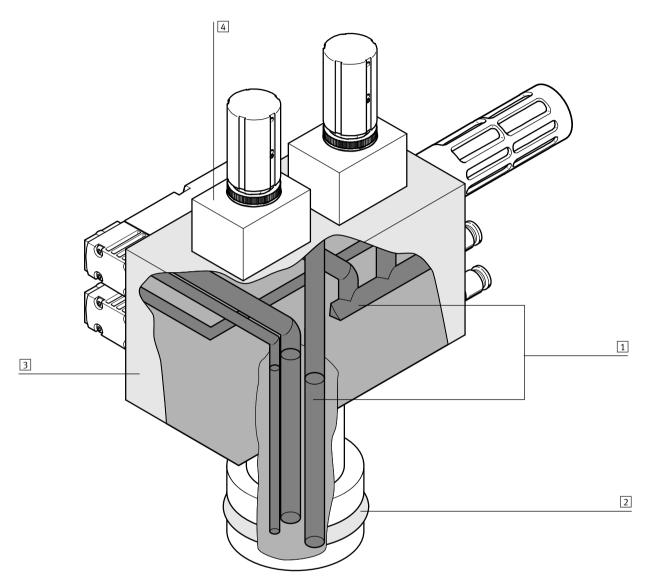
#### Documentation

You receive detailed system documentation, which you can quickly and easily integrate into your overall documentation.

### Interested in function blocks?

Ask your Festo sales engineer, who will be happy to help.
Or visit your website at

→ www.festo.com, where you will find further information on ready-to-install solutions.



- 1 Drilled ducts
  - For the air supply
- 2 Pneumatic interfaces for the machine
  - Customised
- 3 Housing
  - Aluminium
  - Brass
  - Steel - POM
  - PEEK
  - PA
  - etc.

- 4 Pneumatics
  - Compressed air preparation
  - Valves
  - Valve terminals
  - Pressure regulators
  - Pressure gauges
  - Third-party components
  - Connections

Ready-to-install solutions – Profile solutions





- Extruded profiles in combination with valves as a valve terminal
- For the distribution of compressed air in the machine concept
- Customised profile cross sections available

#### General information

Profile solutions enable valve terminal concepts to be adapted to the machine design. Space optimisation, high performance in a small space and optimal distribution of com-

pressed air within the system are just some of the main advantages.

The compressed air flows into integrated ducts. Exhaust air and supply air can thus be combined over long

distances without any tubing. The compressed air is then provided at different locations according to specific requirements.

Festo profiles have different cross

sections and lengths depending on application requirements. The valves and valve terminals can be mounted on the profile in a freely definable grid.

#### Technical data

- Profiles in customised cross sections and lengths
- Integrated ducts for straight-line routing of the compressed air
- Common air supply for multiple valves or valve terminals via a single duct
- Combination of exhaust air and supply air without tubing, even over long distances
- Supply of compressed air at different locations
- No tubing required
- Significantly reduced cabling
- Modular structure easy to achieve

 Optional: profile as mechanical mounting element for other components or as a supporting part of the machine frame

#### Ready-to-install - the benefits to you

#### Engineering

Complete engineering solution according to your application-specific requirements by Festo specialists.

#### Production and assembly

The entire production and assembly process is taken care of for you.

### **Checking and testing**

The solution is fully tested.

#### Documentation

You receive detailed system documentation, which you can quickly and easily integrate into your overall documentation.

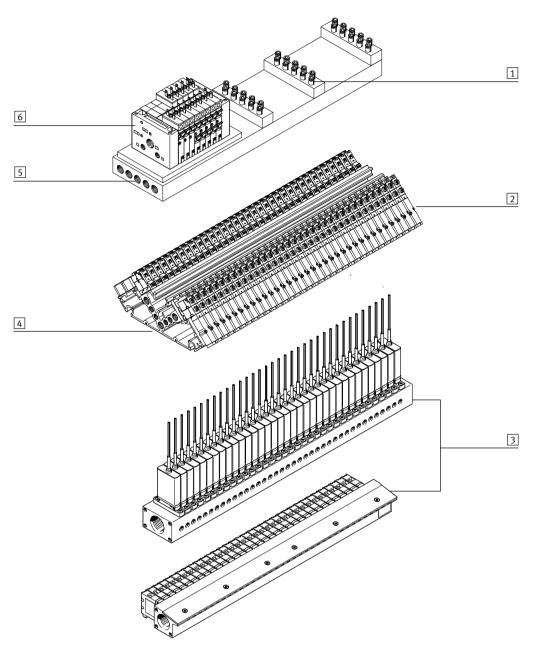
#### Interested in profile solutions?

Ask your Festo sales engineer, who will be happy to help.
Or visit your website at

→ www.festo.com, where you will find further information on ready-to-install solutions.

## Integrated solutions Ready-to-install solutions – Profile solutions





- 1 Air ducts
  - Supply of compressed air at different locations
- 2 Valves and valve terminals
  - Freely definable grid
  - Freely definable number
- 3 Customised pneumatic connec-
  - Optimised for the machine concept
- 4 Extruded aluminium profile
  - Customised shape (round, square, trapezoidal, etc.)
  - Customised profile cross sections
  - Freely definable lengths
- 5 Air ducts
  - For the distribution of compressed air in the system  $% \left( 1\right) =\left( 1\right) \left( 1\right) \left($
- 6 Valve terminals